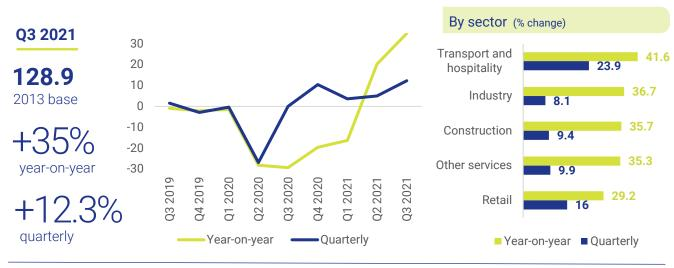


Business... at a glance

July 2021

Harmonized Business Confidence Index (INE)



Company creation and dissolution (INE)



Companies created

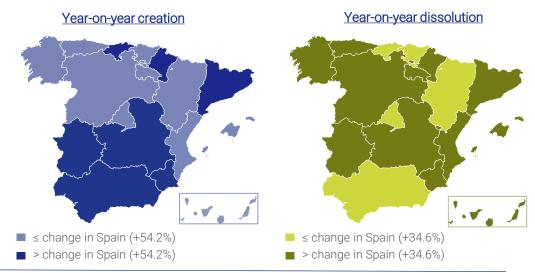
46,353

+54.2% year-on-year

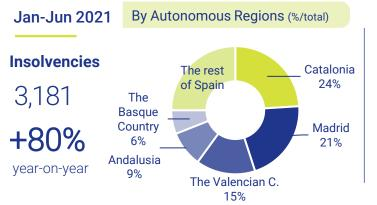
Companies dissolved

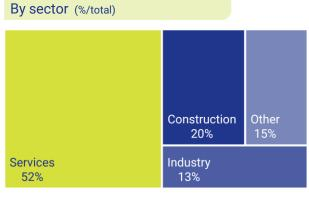
11,213

+34.6% year-on-year



Insolvency proceedings in Spain (Iberinform)



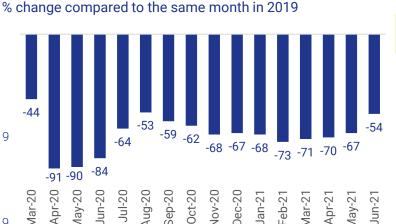


In June, insolvencies increased 34% compared to the same month in 2020 when decreed moratoria drastically reduced the filing of insolvency proceedings.

Commercial air transport in the EU (Eurostat)

June 2021 203,200 commercial flights -544%

compared to June 2019 **Spain**



Biggest decreases June 2021

Ireland

-78%

Finland

-74%

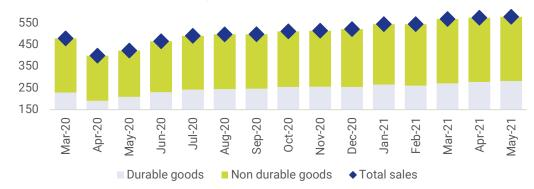
UK

Wholesale trade sales in the US (US Census Bureau)

In May 2021, wholesale trade sales reached \$576.45 billion. Consumer durables are regaining market share (48.9% of the total from a minimum of 47.8% in March).







Commodity prices (Statista and World Bank)

The current inflationary pressures are largely down to price increases for both energy-trading and non-energy commodities.

Weekly crude price (2021, \$/barrel) **Brent** 73.11 74 70 66 62 58 54 50 OPEC -— Brent — — — WTI * Index 2010 = 100; weighted: Europe, US and Japan.

	% change Q221/Q220	% change Q221/Q121
Coal	76.6	15.8
Brent	118.5	12.8
Natural Gas (Index*)	131.2	5.5
Natural Gas (Europe)	383.0	44.1
Coffee	22.6	14.0
Tea	5.1	1.5
Soybeans	71.6	5.0
Maize	97.2	8.8
Wheat	30.9	-2.2
Aluminum	60.2	5.5
Copper	81.4	3.3
Iron ore	113.7	19.2
Zinc	48.2	4.3
Gold	6.1	4.3
Silver	63.8	5.1









